


lev-lok® Modular Wiring Device System

The safer and more efficient solution for modern building electrical systems























Install Wiring Module

All modules have a Circuit ID Label for ease of identification



Connect Wiring Device

Simply push and twist to lock connection




Finish Installation

Install device into box and finish with wallplate

The Challenge

The rapid change in technology has made it difficult for architects, engineers, and contractors to design and build structures that meet both current and future requirements, especially when it comes to the building's electrical distribution system. The pressure to compress timelines on these types of construction projects has become even greater.



The Solution

The Lev-Lok® modular wiring device system addresses the above challenges. The installation and commissioning of Lev-Lok® wiring devices is significantly faster and easier than conventional wiring devices. This not only allows electrical construction projects to be completed faster, but also significantly lowers the risk of incorrect installation that results in costly rework and extended timelines.

But the benefits don't stop there. The Lev-Lok® modular wiring device system makes it just as fast and easy to upgrade or replace wiring devices to meet future needs, whether it is related to reconfiguration for changing requirements, or updating to new technology as it becomes available.

A COMPLETE PORTFOLIO



Receptacles
Standard Duplex and
Decora Plus™, GFCI & Surge Protective



Switches
Toggle and Decora Plus¹⁷



Sensors
PIR, Ultrasonic, Multitech



Extra Heavy-Duty and Heavy-Duty **Hospital Grade Receptacles**

- Available in standard, tamper-resistant, power indication, illuminated, and isolated ground versions of both our conventional and Decora Plus™ duplex platforms
- Wiring modules available in several colors for easy circuit identification: white (normal power), red (for emergency circuits) and orange (for isolated ground circuits)
- Constructed with impact-resistant thermoplastic nylon and one-piece wraparound straps assuring maximum durability
- No exposed live parts makes changeout safer and quicker



Specification Grade Receptacles

- Available in standard, tamper-resistant, and isolated ground versions of both our conventional and Decora Plus™ duplex platforms
- Constructed with impact-resistant thermoplastic nylon and one-piece wraparound straps assuring maximum durability
- Grounding clip permanently secured to strap makes for most reliable ground connection
- Permanently marked "controlled" devices enable compliance with energy standards for buildings such as ASHRAE 90.1 and California's Title 24

CONTROLLED RECEPTACLES



Marked "Controlled" Receptacles for use with plug load control systems

4 leviton.com/levlok



Extra Heavy-Duty SmartLockPRO® GFCI Receptacles

- Patented lockout feature prevents RESET if the GFCI is miswired or the circuit is no longer functioning properly
- Industry exclusive wraparound strap provides greater support for receptacles, especially in physically harsh environments
- Advanced engineering polymer face provides superior chemical and impact resistance
- The only GFCI modular wiring device on the market with feed-through terminals for protecting downstream receptacles



Heavy-Duty

Surge Protective Receptacles

- Provides for point-of-use protection of computers and other office equipment
- Indicator light provides visual indication that equipment is being protected
- Available audible alarm for hidden locations (can be silenced)
- Wide variety of color options aid in identifying different types of equipment or applications
- Tamper-resistant shutters provide an extra level of safety against electrical injury as specified by the National Electrical Code

INDUSTRY EXCLUSIVE

Our lev-lok® GFCI's feature feed-through terminals for downstream protection





Extra Heavy-Duty **Switches**

- Available in toggle and Decora Plus™ platforms, in either single pole or 3-way options
- Illuminated and tamper-resistant toggle versions also available
- Heavy gauge galvanized steel mounting strap provides extra durability for use in physically abusive environments
- Toggle switches available with antimicrobial treated touch surfaces to reduce the growth of harmful bacteria on the device

MSSMT-GDW

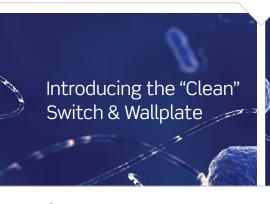




Occupancy Sensors

- Provide automatic lighting control for energy saving and convenience in a variety of commercial applications
- Fits in standard wallbox and replaces single pole wall switch - gangable with other units
- Available in Passive Infrared (PIR), Ultrasonic, and Multi-Technology (Ultrasonic and PIR) versions to accommodate a wide variety of spaces
- Low-profile design eliminates obtrusive "scanning-device" look
- Uses Decora® and Decora Plus™ wallplates and coordinates with Leviton's popular line of Decora® wiring devices

AN EXTRA LAYER OF PROTECTION



To help combat the spread of germs in public facilities, Leviton has developed antimicrobial treated wiring devices to help keep the surfaces of our switches and wallplates cleaner.

Learn more at: leviton.com/antimicrobial









Wiring Modules

- Wiring modules are keyed to prevent miswiring
- Available with stranded or solid wire leads
- Receptacle wiring modules available in several colors for easy "specialty" circuit identification
- Switch/sensor wiring modules have color coded leads for ease of installation
- All wiring modules have circuit ID cables for convenient marking

Lev-Lok® Circuit Analyzer

The Lev-Lok® Circuit Analyzer helps in testing the circuit prior to installing Lev-Lok Receptacles. Simply connect the receptacle wiring module to the circuit analyzer and you will be able to confirm that wiring is correct, or identify a wiring problem.

- Easy to read indicator lights reveal 5 common wiring issues:
 Open hot, Open ground, Open neutral, Hot/ground reverse, Hot/neutral reverse
- Compact ergonomic design includes comfort grip and built-in keyhole for lanyard attachment
- cCSAus Listed

TESTING SIMPLIFIED

No voltmeter required!







Lev-Lok® Hospital Grade Receptacles

Style	Description	Rating	Default Cat. Number	Color Options	
	Extra Hagyay Duty	15 A	M8200	default (Brown),	
	Extra Heavy-Duty	20 A	M8300	-l, -W, -E, -B, -GY, -R, -T	
	Extra Hagyay Duty Tamper Decistant	15 A	M8200-SG	default (Brown),	
	Extra Heavy-Duty, Tamper-Resistant	20 A	M8300-SG	I, W, E, B, G, R, T	
	Extra Heavy-Duty, MRI	15 A	MRI15	-l, -W, -GY, -R, -T	
	Extra neavy-Duty, MRI	20 A	MRI20	-I, -VV, -G f, -R, - I	
	Heavy-Duty	15 A	M8200-H	default (Brown),	
	Heavy-Duty	20 A	M8300-H	I, W, E, B, GY, R, T	
	Heavy-Duty, Tamper-Resistant	15 A	MT820	default (Brown),	
Conventional	Heavy-Duty, famper-Resistant	20 A	MT830	-l, -W, -E, -B, -GY, -R, -T	
Conventional	Extra Lleavy Duty Illuminated	15 A	M8200-IL	LWCDT	
	Extra Heavy-Duty, Illuminated	20 A	M8300-IL	I, W, G, R, T	
	Extra Heavy-Duty, Illuminated,	15 A	MT820-IL	IWCDT	
	Tamper-Resistant	20 A	MT830-IL	I, W, G, R, T	
	Extra Lleavy Duty Dower Indication	15 A	M8200-PL	LWCDT	
	Extra Heavy-Duty, Power Indication	20 A	M8300-PL	I, W, G, R, T	
	Extra Hagus Duty Isolated Cround	15 A	M8200-IG	default (Orange),	
	Extra Heavy-Duty, Isolated Ground	20 A	M8300-IG	I, W, E, G, R, T	
	Extra Heavy-Duty, Isolated Ground,	15 A	MT820-IG	default (Orange),	
	Tamper-Resistant	20 A	MT830-IG	I, W, E, G, R, T	
	Extra Hagus Duty	15 A	M1626-HG	0 (Brown),	
	Extra Heavy-Duty	20 A	M1636-HG	I, W, E, B, G, R, T	
	Extra Haavy Duty Tamper Resistant	15 A	MT162-HG	I, W, G, R	
	Extra Heavy-Duty, Tamper-Resistant	20 A	MT163-HG	I, W, G, R, T	
	Extra Lleavy Duty Illuminated	15 A	M1626-IL	LWCDT	
	Extra Heavy-Duty, Illuminated	20 A	M1636-IL	I, W, G, R, T	
Decora	Extra Heavy-Duty, Illuminated,	15 A	MT162-IL	LWCDT	
Plus™	Tamper-Resistant	20 A	MT163-IL	I, W, G, R, T	
	Extra Hagyay Duty Dower Indication	15 A	M1626-PL	LWCDT	
	Extra Heavy-Duty, Power Indication	20 A	M1636-PL	I, W, G, R, T	
	Extra Haavay Duty Isolated Cround	15 A	MD820-IG	default (Orange),	
	Extra Heavy-Duty, Isolated Ground	20 A	MD830-IG	I, W, E, G, R, T	
	Extra Heavy-Duty, Isolated Ground,	15 A	MDT82-IG	default (Brown),	
	Tamper-Resistant	20 A	MDT83-IG	I, W, E, G, R, T	







Must use with MSTWL series wiring modules (sold separately) - see back cover for details

COLOR LEGEND

Brown	lvory	White	Black	Blue	Gray	Red	Lt. Almond	Green
base cat no	l	W	E	B or U or BU	GY or G	R	Т	N or GN



Lev-Lok® Industrial Specification Grade Receptacles

Style	Description	Rating	Default Cat. Number	Color Options	
	Extra Hagyy Duty	15 A	M5262	default (Brown),	
	Extra Heavy-Duty	20 A	M5362	-I, -W, -E, -B, -GY, -R, -T	
	Extra Heavy-Duty, Tamper-Resistant	15 A	M5262-SG	default (Brown),	
	Extra neavy-buty, famper-kesistant	20 A	M5362-SG	I, W, E, B, G, R, T	
	Heavy-Duty	15 A	M5262-S	default (Brown), I, W, B,	
	l leavy-buty	20 A	M5362-S	GY (place before S), R, T	
	 Heavy-Duty, Tamper-Resistant	15 A	MT562-S	default (Brown),	
	lieavy-buty, famper-kesistant	20 A	MT563-S	I, W, E, B, G, R, T	
Conventional	 Heavy-Duty, Split Circuit	15 A	M5262-SC	default (Brown),	
	Pileavy-buty, Split Circuit	20 A	M5362-SC	I, W, E, B, G, R, T	
	Heavy-Duty, Split Circuit,	15 A	MT562-SC	default (Brown),	
	Tamper-Resistant	20 A	MT563-SC	I, W, E, B, G, R, T	
Conventional	 Extra Heavy-Duty, Isolated Ground	15 A	M5262-IG	default (Orange),	
	Extra Heavy-Duty, isolated Ground	20 A	M5362-IG	I, W, E, G, R, T	
	Extra Heavy-Duty, Isolated Ground,	15 A	MT562-IG	default (Orange),	
	Tamper-Resistant	20 A	MT563-IG	I, W, E, G, R, T	
	Heavy-Duty, Permanently Marked	15 A	M5262-1C	default (Brown),	
	Controlled, 1 receptacle	20 A	M5362-1C	I, W, E, B, G, R, T	
	Heavy-Duty, Permanently Marked	15 A	MT562-1C	default (Brown),	
	Controlled, 1 receptacle, Tamper-Resistant	20 A	MT563-1C	I, W, E, B, G, R, T	
	Heavy-Duty, Permanently Marked	15 A	M5262-2S	default (Brown),	
	Controlled, 2 receptacles	20 A	M5362-2S	I, W, E, U, G, R, T, N	
	Heavy-Duty, Permanently Marked	15 A	MT562-2S	default (Brown),	
	Controlled, 2 receptacles, Tamper-Resistant	20 A	MT563-2S	I, W, E, U, G, R, T, N	
		15 A	M1626	default (Brown),	
	Heavy-Duty	20 A	M1636	-l, -W, -E, -B, -GY, -R, -T	
		15 A	MT162	default (Brown),	
	Heavy-Duty, Tamper-Resistant	20 A	MT163	-l, -W, -E, -B, -GY, -R, -T	
		15 A	M1626-SC	default (Brown),	
	Heavy-Duty, Split Circuit	20 A	M1636-SC	I, W, E, B, G, R, T	
	Heavy-Duty, Split Circuit,	15 A	MT162-SC	default (Brown),	
	Tamper-Resistant	20 A	MT163-SC	I, W, E, B, G, R, T	
		15 A	M1626-IG	default (Orange),	
Decora	Extra Heavy-Duty, Isolated Ground	20 A	M1636-IG	I, W, E, G, R, T	
Plus™	Extra Heavy-Duty, Isolated Ground,	15 A	MT162-IG	default (Orange),	
	Tamper-Resistant	20 A	MT163-IG	I, W, E, G, R, T	
	Heavy-Duty, Permanently Marked	15 A	M1626-1C	default (Brown),	
	Controlled, 1 receptacle	20 A	M1636-1C	I, W, E, B, G, R, T	
	Heavy-Duty, Permanently Marked	15 A	MT162-1C	default (Brown),	
	Controlled, 1 receptacle, Tamper-Resistant	20 A	MT163-1C	I, W, E, B, G, R, T	
	Heavy-Duty, Permanently Marked	15 A	M1626-2S	default (Brown),	
	Controlled, 2 receptacles	20 A	M1636-2S	I, W, E, U, G, R, T, N	
		15 A	MT162-2		
	Heavy-Duty, Permanently Marked Controlled, 2 receptacles, Tamper-Resistant	20 A	MT163-2	default (Brown), I, W, E, BU, G, R, T, GN	
	Controlled, 2 receptacles, ramper-nesistant	20 A	1411 TO2-Z	i, vv, L, DO, O, R, I, GIN	







M5362-2SW



M1626



Must use with MSTWL series wiring modules (sold separately) - see back cover for details

COLOR LEGEND

Brown	lvory	White	Black	Blue	Gray	Red	Lt. Almond	Green
base cat no		W	E	B or U or BU	GY or G	R	Т	N or GN

Base color is Brown, for other colors add the appropriate color indicator to the base catalog number - Ex: MT563-2SW

Lev-Lok® SmartLockPRO® GFCI Receptacles

Grade	Description	Rating	Default Cat. Number	Color Options	
	Extra Heavy-Duty, Self-Test,	15 A	MGFN1	default (Brown),	
Specification	Feed-Through Terminals	20 A	MGFN2	-l, -W, -E, -GY, -R, -T	
Grade	Extra Heavy-Duty, Tamper-Resistant,	15 A	MGFT1	default (Brown),	
	Self-Test, Feed-Through Terminals	20 A	MGFT2	-l, -W, -E, -GY, -R, -T	
	Extra Heavy-Duty, Self-Test,	15 A	MGFN1-HG	default (Brown),	
Hospital	Feed-Through Terminals	20 A	MGFN2-HG	I, W, E, G, R, T	
Grade	Extra Heavy-Duty, Tamper-Resistant,	15 A	MGFT1-HG	default (Brown),	
	Self-Test, Feed-Through Terminals	20 A	MGFT2-HG	I, W, E, G, R, T	



Lev-Lok® Surge Protective Receptacles

Specification Grade	Heavy-Duty, Tamper-Resistant	15 A	MT528	default (Brown), -I, -W, -E, -B, -GY, -T
	neavy-buty, ramper-resistant	20 A	MT538	default (Brown), -I, -W, -E, -B, -GY
	Heavy-Duty, Tamper-Resistant, Audible Alarm Heavy-Duty, Tamper-Resistant,	15 A	MT728	-I, -W, -E, -B, -T
		20 A	MT738	-I, -W, -E, -B
Hospital Grade		15 A	MT828	-I, -W, -B, -R, -T
	Audible Alarm	20 A	MT838	-I, -W, -B, -GY, -R



Mating Wallplates

Leviton's wallplate selection includes standard configurations from single-gang to ten-gang, available in standard, midway and oversize dimensions. Materials include nylon, plastic, and metal (stainless steel, brass, and aluminum).



Must use with MSTWL series wiring modules (sold separately) - see back cover for details

COLOR LEGEND

Brown	lvory	White	Black	Blue	Gray	Red	Lt. Almond	Green
base cat no	I	W	E	B or U or BU	GY or G	R	Т	N or GN

Base color is Brown, for other colors add the appropriate color indicator to the base catalog number - Ex: MGFN1-W



Lev-Lok® Industrial Specification Grade Switches and Sensors

Style	Description	Rating	Default Cat. Number	Color Options
	Extra Heavy-Duty, Single Pole	15 A	M1201	default (Brown), -I, -W, -GY, -R
	Extra neavy-buty, single Pole	20 A	M1221	default (Brown), -I, -W, -E, -GY, -R, -T
	Extra Heavy-Duty, Single Pole, Illuminated	15 A	M1201-LH	C (Clear), I, W
	Extra rieavy-buty, Single Fole, illuminated	20 A	M1221-LH	C (Clear), i, w
	Extra Heavy-Duty, Single Pole,	15 A	M1201-L	default (Brown), I*
	Tamper-Resistant	20 A	M1221-L	default (Brown), I*, W*, G*, R*
Taggla	Extra Heavy-Duty, Single Pole, Antimicrobial Treated	20 A	AM120	-l, -W, -GY, -R
Toggle		15 A	M1203	default (Brown), -I, -W, -GY, -R
	Extra Heavy-Duty, 3-way	20 A	M1223	default (Brown), -I, -W, -E, -GY, -R, -T
	Extra Hanna Duta 2 was Illuminated	15 A	M1203-LH	C (Class) I M
	Extra Heavy-Duty, 3-way, Illuminated	20 A	M1223-LH	C (Clear), I, W
	Extra Hagay Duty 2 way	15 A	M1203-L	default (Brown), I*
	Extra Heavy-Duty, 3-way, Tamper-Resistant	20 A	M1223-L	default (Brown), I*, W*, G*, R*
	Extra Heavy-Duty, 3-way, Antimicrobial Treated	20 A	AM320	-l, -W, -GY, -R
		15 A	M5691	
	Extra Heavy-Duty, Single Pole	20 A	M5621	-l, -W, -GY, -T
Decora	Extra Heavy-Duty, Single Pole, Illuminated	20 A	M5631	-I, -W, -T
Plus™		15 A	M5693	
	Extra Heavy-Duty, 3-way	20 A	M5623	-l, -W, -GY, -R, -T
	Extra Heavy-Duty, 3-way, Illuminated	20 A	M5633	-I, -W, -T







^{*} Indicator placed before "L"

Style	Description	Amp.	Default Cat. Number	Color Options
	Passive Infrared (PIR)	Load -	MDS10-ID	I, W, E, G, T
Occupancy Sensors	Passive Infrared (PIR) w/ Self-Adaptive Technology	Incandescent/ Tungsten: 800 W @ 120 V	MDS15-ID	I, W, E, G, T
JEI 1501 5	Multi-Technology (PIR/Ultrasonic)	Fluorescent: 1200 VA @ 120 V-2700 VA @ 277 V	MSSMT-GD	I, W, E, G, T



Must use with MSPSW (single pole), M3WSW (three-way), or MSPSW-X (sensor) series wiring modules (sold separately) see back cover for details

COLOR LEGEND

Brown	lvory	White	Black	Blue	Gray	Red	Lt. Almond	Green
base cat no	1	W	E	B or U or BU	GY or G	R	Т	N or GN

Base color is Brown, for other colors add the appropriate color indicator to the base catalog number - Ex: M1221-W

Lev-Lok® Modules

For Receptacles, 20 A, 125 V Max.











Module

For Single Pole Switches, 20 A, 347 V Max.

Stranded Wire Leads	Yellow	THHN	Black, Black, Green	MSPSW-ST
Stranded Wire Leads with Push Wire Connectors	Yellow	THHN	Black, Black, Green	MSPSW-WST
Solid Wire Leads	Yellow	THHN	Black, Black, Green	MSPSW-SD
Stranded Wire Leads	Yellow	THHN	Brown, Brown, Green	MSPSW-7ST
Solid Wire Leads	Yellow	THHN	Brown, Brown, Green	MSPSW-7SD



For 3-Way Switches, 20 A, 347 V Max.

Stranded Wire Leads	Yellow	XHHW-2	Black, Red, Red, Green	M3WSW-ST
Stranded Wire Leads with Push Wire Connectors	Yellow	XHHW-2	Black, Red, Red, Green	M3WSW-WST
Stranded Wire Leads for 277V Lighting Applications	Yellow	XHHW-2	Brown, Yellow, Yellow, Green	M3WSW-7ST
Solid Wire Leads	Yellow	XHHW-2	Black, Red, Red, Green	M3WSW-SD



For Occupancy Sensors, 20 A, 347 V Max.

Stranded Wire Leads	Yellow	THHN	Black, Blue, Green	MSPSW-XST
Solid Wire Leads	Yellow	THHN	Black, Blue, Green	MSPSW-XSD

Visit our Website at: leviton.com/levlok email: commercial@leviton.com

Leviton Manufacturing Co., Inc.

201 N Service Rd, Melville, NY 11747 Telephone: 1-800-323-8920 • FAX: 1-800-832-9538 Tech Line (8:30AM-7:30PM E.S.T. Monday-Friday): 1-800-824-3005



^{*}add suffix of 0 for 6", 1 for 12", 2 for 24" or 3 for 36" long leads; please allow 4 to 6 weeks for delivery